## **REGAINING MOMENTUM**

548K **↑58%** 

348K





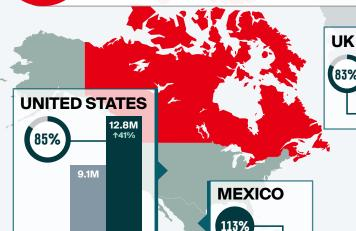
Monthly overnight visitor arrivals gradually improved throughout the year. Despite a slowdown in the pace of recovery during the peak summer period, by the end of the year monthly arrivals reached 96% of 2019 levels.

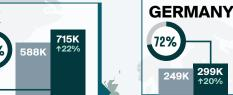
## **LEGEND**



√↑% = Percent change (%) compared to the same period in 2022

After reopening its borders to international travel in late summer 2021, Canada removed all COVID-19 border regulations on October 1, 2022.





463K



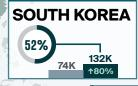
The strong arrivals recovery recorded in 2023 was led by Mexico, France, the US, and the UK.

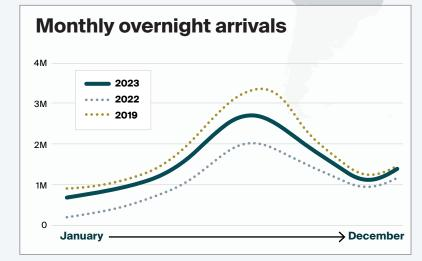
2023

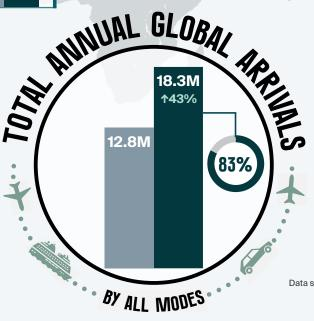














18.3 million overnight visitors in 2023, an increase of 43% over 2022, to reach 83% of annual 2019 arrivals.



**AUSTRALIA** 

Overnight arrivals are preliminary estimates and are subject to change. X Infographic designed by @destinationcan For more information, visit www.Destinationcanada.com Data sources: Statistics Canada, Tables 24-10-0055-01 and 24-10-0053-01.